

PUNJAB PUBLIC SERVICE COMMISSION BARADARI GARDEN, PATIALA- 147001 WEBSITE: https://www.ppsc.gov.in

PUNJAB STATE CIVIL SERVICES COMBINED COMPETITIVE EXAMINATION [PSCSCCE] - 2020.

1. LAST DATE FOR ONLINE REGISTRATION:

THE ONLINE APPLICATIONS CAN BE SUBMITTED UP TO 30- JUNE - 2020 TILL 11:59 PM.

2. START DATE FOR DEPOSITING THE APPLICATION FEES

BY SYSTEM GENERATED BANK CHALLAN FORM IS 09- JUNE - 2020.

3. LAST DATE FOR DEPOSITING THE APPLICATION FEES

BY SYSTEM GENERATED BANK CHALLAN FORM IS 07- JULY - 2020.

4. THE CANDIDATES "ARE NOT REQUIRED TO SEND THE PRINT" [HARD COPY]
OF THE SUBMITTED APPLICATION FORM OR ANY OTHER DOCUMENT TO THE
OFFICE OF PPSC.

GUIDELINES FOR APPLYING ONLINE FOR PSCSCCE-2020

These instructions are intended to guide the Candidates in filling up their Online Application Forms correctly so that they do not make mistakes, which may result in rejection of their candidature. The Candidates must read these instructions and the "General Information for the Candidates" thoroughly before filling up Online Application Form.

It is recommended that the Candidates may take print out of these Instructions as well as "General Information for the Candidates" before filling the Online Application Form and retain the same for their reference. Request for change/correction in any particulars in the Online Application Form shall not be entertained under any circumstances. The Commission will not be responsible for any consequences arising out of incorrect filling up of Online Application Form.

Each Candidate shall fill only one Online Application Form.

Any person trying to upload pseudo application or illegal photographs or any other such material would be proceeded against as per law. IP address of the computer system accessing the Online Application Form shall be noted for security purposes.

Note:- Candidates are advised in their own interest to apply using Online Application Form much before the closing date and not to wait till the last date to avoid congestion on Web server on account of heavy load on internet/website.

The Candidate must have the following before attempting to fill the Online Application Form:

- 1) A valid email account which has not been used for filling Online Application Form by any other Candidate applying for this Examination. All future correspondence with the Candidate shall be made through the registered email ID. If any candidate does not give correct email ID then the failure of communication will be responsibility of the candidate.
- 2) A mobile phone number, which shall be used to contact the Candidate. It is not necessary that the Candidate must have mobile connection in his/her name. The Candidate may register any mobile number for communication. Information given on that mobile number shall be deemed to have been delivered to Candidate.
- 3) Scanned copy of a recent passport size photograph (jpg/jpeg format), as per specifications given below:
 - a) Photograph must be a recent passport size colour photograph with light background.
 - b) While taking photograph please look straight at the camera with a relaxed face.
 - c) If you wear glasses make sure that there are no reflections and your eyes can be clearly seen.
 - d) Caps, hats and dark glasses are not acceptable. Religious headwear is allowed but it must not cover your face in a manner that it obscures the features.
 - e) Size of file (jpg/jpeg format) should not be lesser than 10 KB and more than 40 KB.



- 4) Scanned copy of the signature of the Candidate (jpg/jpeg format), as per specification given later in these instructions.
 - a) The Candidate has to sign on white paper with Black/Blue Ink pen.
 - b) The Candidate must sign clearly so that the scanned image is clear because the same shall be used for verification at the time of the examination. Candidates are warned against making someone else sign on their behalf as it would be viewed as an attempt to impersonate, which may lead to rejection of the Candidate's candidature and may result in legal action against such a Candidate.
 - c) The scanned image of the Candidate's signature will be used for comparison at all stages of examination and interview. If at any stage the scanned signature of the Candidate does not match with the signature on any other document, where he/she is required to sign, then the candidature of the Candidate may be rejected without any further enquiry or opportunity being given to the Candidate.
 - d) Size of file (jpg/jpeg format) should not be lesser than 10 KB and more than 40 KB.



- 5) A computer system with a printer attached to it. The computer system must have either Internet Explorer or Mozilla Firefox or Google Chrome browser and Adobe Acrobat Reader for filling and downloading the Submitted Application Form in .pdf format.
- 6) For any " TECHNICAL QUERY REGARDING THE ONLINE APPLICATION FORM ", the Candidate may please contact at

Help Line Number : 0175-5014822,11 Help Line E-mail id : enquiry@ppsc.gov.in

Email Subject: "Technical Query Regarding the Advt. No. <Write Advt. No. >"

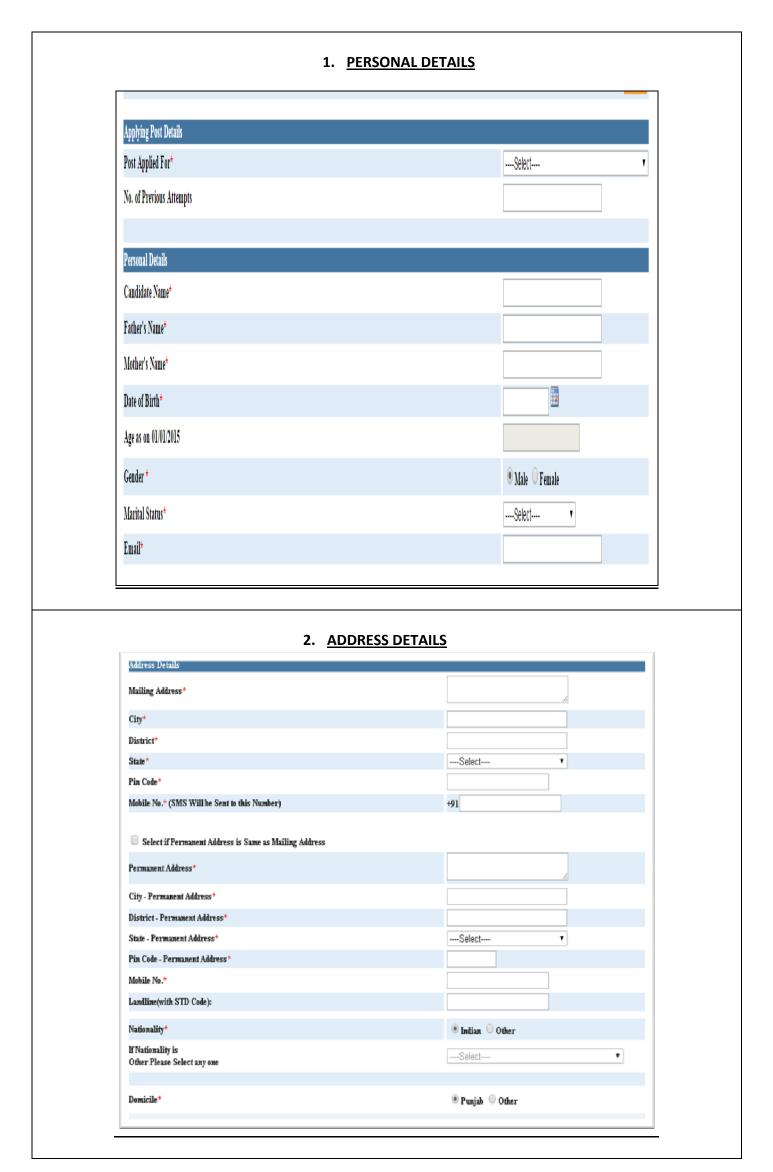
CANDIDATE CAN EDIT HIS/HER INFORMATION GIVEN IN THE APPLICATION FORM ONLY IF

HAS NOT DOWNLOADED THE SYSTEM GENERATED BANK CHALLAN

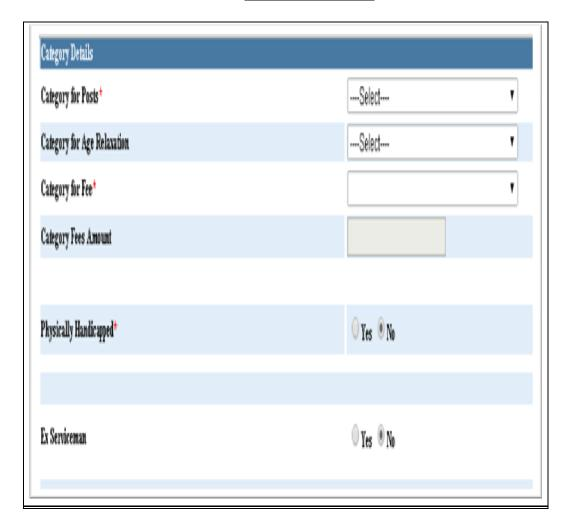
STEP WISE FLOW OF PROCEDURE FOR SUBMITTING ONLINE APPLICATION FORM.

STEP 1	Fill Online Application Form
STEP 2	Deposit the Application Fee By using the print out of system generated Bank Challan Form The Candidate should go to any branch of State Bank of India and deposit his/her Application fees as mentioned on the Challan Form only after a gap of one working day from the date of submitting the Online Application Form and Challan generation.
	START DATE FOR DEPOSITING THE APPLICATION FEES
	BY SYSTEM GENERATED BANK CHALLAN FORM IS 09- JUNE - 2020
	THE CANDIDATES WHO REGISTER ONLINE FOR PSCSCCE-2020 BEFORE 08-06-2020 SHOULD GO TO BANK FROM 09-06-2020ONWARDS.
STEP 3	Print the submitted Application Form from the link "Print Application-bank Challan" available in the Registration Section on the Homepage of the website.
	Candidate can login and access his/her submitted Application form only after a gap of one working day From the date of depositing the application fee in any Branch of SBI. (One day shall be utilized by Bank for fee reconciliation and updating of record.)

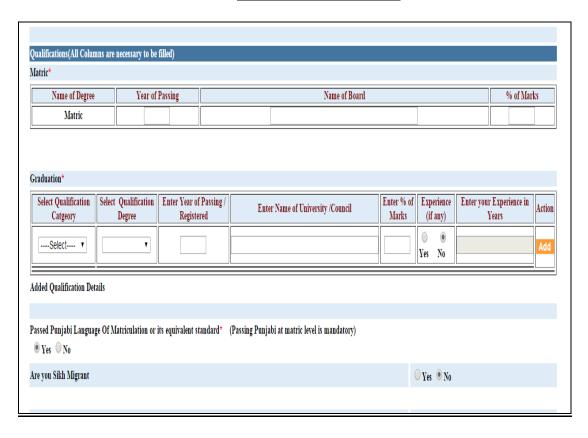
SCREEN SHOTS OF ONLINE APPLICATION FORM



3. CATEGORY DETAILS




4. QUALIFICATION DETAILS

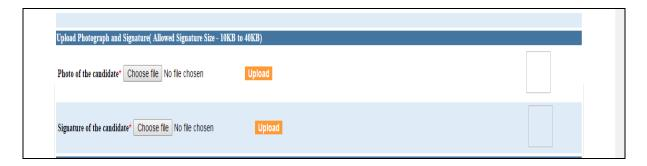


- 1. <u>Please Click on the ADD Button [in orange colour on extreme right] after entering the details of your Graduation degree.</u>
- 2. Subsequently, the qualifications entered will be shown under the Label "Added Qualification Details".
- 3. The experience fields are set as "No" by default. The candidates are not required to fill the experience as it is not required for PSCSCCE-2020.

5. OTHER DETAILS

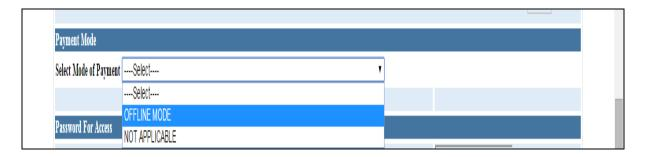


6. UPLOAD PHOTOGRAPH AND SIGNATURE



<u>Please read the instrcutions given on Page No. 1 and 2 for information about the specifications of the scanned images for Photograph and Signature.</u>

7. APPLICATION FEE PAYMENT DETAILS



Select Payment through "OFFLINE MODE"

- (i) After selecting this mode, a fee payment Challan will be generated by the system. A sample Bank challan form is placed on the page below.
- (ii) Candidate should take a printout of the system generated fee payment Challan. Application fee must be submitted through any Branch of State Bank of India.
- (iii) The Candidate should go to any branch of State Bank of India and deposit his/her Application fees as mentioned on the Challan Form only after a gap of one working day from the date of submitting the Online Application Form and Challan generation.

START DATE FOR DEPOSITING THE APPLICATION FEES IS **09-JUNE-2020**

THE CANDIDATES WHO REGISTER ONLINE FOR PSCSCCE-2020 BEFORE 08-06-2020 SHOULD GO TO BANK FROM 09-06-2020 ONWARDS.

(iv) Candidate can login and access his/her submitted Application form only after a gap of one working day From the date of depositing the application fee in any Branch of SBI. (One day shall be utilized by Bank for fee reconciliation and updating of record.)

Bank Copy

State Bank of India

Challan for remittance of fee for PUNJAB PUBLIC SERVICE COMMISSION A/C Name: SBI Branch at state Bank of India, Chhoti Baradari, Patiala (Code 1637)

Fee type 5047

Punjab Public Service Commission Copy

State Bank of India

Challan for remittance of fee for PUNJAB PUBLIC SERVICE COMMISSION A/C Name: SBI Branch at state Bank of India, Chhoti Baradari, Patiala (Code 1637)

Applicant's Copy

State Bank of India

Challan for remittance of fee for PUNJAB PUBLIC SERVICE COMMISSION A/C Name: SBI Branch at state Bank of India, Chhoti Baradari, Patiala (Code 1637)

Screen No.8888 Fee type 5047 Screen No. 8888 Fee type 5047

Email: __

Name:

NAME OF POST

Head 0051-105-01-00

Registration Date: ___

Date of Birth: ____

Mobile No:

Registration No./Ref. No.: ___

Category for Fee Calculation:

Use CBS Screen No.8888

Screen No.8888			
NAME OF POST			

Head 0051-105-01-00 Registration No./Ref. No.: ____

Registration Date: _____

Email:

Name: Date of Birth: ____

Mobile No:

Category for Fee Calculation:

Use CBS Screen No.8888

Fee Particulars

Application/Processing

Fees

Bank Charges NII

Total

Amount in words To be Filled By **Branch** Branch Name **Branch Code** Journal No

Signature of the remitter

Date of Deposit:

Signature of the authorized official with Branch Seal

NAME OF POST

Head 0051-105-01-00 Registration No./Ref. No.: ___

Registration Date: ___

Email:

Name: Date of Birth: ____

Mobile No: Category for Fee Calculation:

Use CBS Screen No.8888

Fee Particulars

Application/Processing

Fees

Bank Charges

Total

Amount in words To be Filled By Branch **Branch Name** Branch Code Journal No

Date of Deposit: Signature of the

remitter

Signature of the authorized official with Branch Seal

NII

Fee Particulars Application/Processing

Fees

Bank Charges

Total

Amount in words To be Filled By **Branch Branch Name** Branch Code Journal No Date of Deposit:

Signature of the remitter

Signature of the authorized official with Branch Seal

NII

IMPORTANT INSTRUCTION TO SBI BRANCHES

- 1 The fees can be submitted in any branch of SBI (State Bank of India) and branches should not refuse to accept the Challan.
- 2 In case of any problem branch should immediately contact Host Branch Chhoti Baradari, Patiala (Br Code-1637) on contact number 0175-5030721, 5030734
- 3 Under no circumstances the branches should issue Draft/OI/banker cheque against the challan
- 4 In case data is not displayed in screen no 8888 branches should run Host data Sync Update (Complete) and then post the challan
- only for fee collection No others CBS screen to be used.
- 6 Last Date for deposit of fee at state Bank of India Branches is ----- during Banking Hours.

5 Use screen No 8888 Fee Type 5047

Please note to write the journal number in all the candidates

IMPORTANT INSTRUCTION TO SBI BRANCHES

- 1 The fees can be submitted in any branch of SBI (State Bank of India) and branches should not refuse to accept the Challan.
- 2 In case of any problem branch should immediately contact Host Branch Chhoti Baradari, Patiala (Br Code-1637) on contact number 0175-5030721, 5030734
- 3 Under no circumstances the branches should issue Draft/OI/banker cheque against the challan
- 4 In case data is not displayed in screen no 8888 branches should run Host data Sync Update (Complete) and then post the challan
- 5 Use screen No 8888 Fee Type 5047 only for fee collection No others CBS screen to be used.
- 6 Last Date for deposit of fee at state Bank of India Branches is ----- during Banking Hours.

Please note to write the journal number in all the candidates


IMPORTANT INSTRUCTION то SBI BRANCHES

- 1 The fees can be submitted in any branch of SBI (State Bank of India) and branches should not refuse to accept the Challan.
- 2 In case of any problem branch should immediately contact Host Branch Chhoti Baradari, Patiala (Br Code-1637) on contact number 0175-5030721, 5030734
- 3 Under no circumstances the branches should issue Draft/OI/banker cheque against the challan
- 4 In case data is not displayed in screen no 8888 branches should run Host data Sync Update (Complete) and then post the challan
- 5 Use screen No 8888 Fee Type 5047 only for fee collection No others CBS screen to be used.
- 6 Last Date for deposit of fee at state Bank of India Branches is ----- during Banking Hours.

Please note to write the journal number in all the candidates

SAMPLE SYSTEM GENERATED BANK CHALLAN FORM

8. PASSWORD DETAILS



Candidate must type a password of his choice as per the criteria given below:

- The Password must be 8 to 20 characters long.
- It must have at least one Upper case alphabet.
- It must have at least one Lower case alphabet.
- It must have at least one numeric value.
- It must have at least one special characters eg.12qw!@QW

9. SUBMIT OR UPDATE

[Please read the complete instructions carefully before going ahead]

After the candidate has set the password as per instructions given above, then he/she should do the following :

- **A.** <u>Click on Submit</u>: All candidates who are registering themselves the ibid posts shall click on the "Submit Button".
 - (i) Thereafter, if the Registration is successful, the system will display a web page showing the status of your Online Application Form.

Mir/Miss SDFDF You have been successfully Registered / Updated .You have applied for the post of XYZ in the department of TEST on 09/09/2015 under the category SC OTHERS, PUNJAB. Your Registration number is 2015491794 and the last date for Payment is on or before 09/09/2015.

Please Download your Challan by clicking on the link below

Click here to Print Challan

Click here to Edit the Application

- (ii) If the candidate is sure that the particulars fed by him/her are correct and he/she does not want to "Edit" his/her Application Form any further then the candidate should click on the link "Click here to Print Challan" given on the screen as shown above.
- B. <u>Click on Update</u>: If the candidate is not sure and wants to edit the Online Application Form submitted by him/her then the candidate should first click on the link <u>"Click here to Edit the Application"</u> and do the editing wherever is required.
 - (i) After doing the editing, the candidate should click on <u>Update</u> Button to save his/her already registered online Application Form.
- C. The editing of Application Form can be done till the last date of Online Registration as per the Advertisement provided the candidate has not clicked on the link "Click here to Print Challan" as mentioned at point "C" above.
- **D.** If the registration is successful then an automated SMS will be sent to the mobile number fed by the candidate in his/her Online Application Form instantly.

Important Note:

- i. The access to the submitted Application Form for taking print out will be provided only to those candidates whose Application Fees has been confirmed/reconciled by the SBI.
- ii. If, the candidate is not able to get the access of the submitted Application Form then the Application Fee has either not been received by SBI or not confirmed/reconciled by SBI. In such an eventuality, the candidate is advised to wait for the confirmation/reconciliation of the Application Fee by the SBI.

One Time Passwords [If candidate forgets the password]

A one time password (OTP) that is valid for only one login session as well as time dependent or temporary (one time use) pass code. If you have forgotton your password, we recommend following the below steps to regain access to your account.



1. <u>Enter Your Registration Number and Image Code shown in the Captcha and Click on Submit Button</u>



2. <u>An OTP Password will be sent by SMS to the mobile number which the candidate has fed in his/her Online Application Form .</u>

Enter the Password and Click on "Ok" Button.



3. Enter the new password as per the instructions given on point no. 8 above and click on Submit Button. The password is reset.

